ISSN 2409-4951(Online) ISSN 2310-1008 (Print)

Ukrainian Journal of Food Science

Volume 2, Issue 2 2014

Kyiv 2014

Ukrainian Journal of Food Science publishes original research articles, short communications, review papers, news and literature reviews.

Topic covered by the journal include:

Food engineering	Food nanotechnologies
Food chemistry	Food processes
Biotechnology, microbiology	Economics and management
Physical property of food	Automation of food processes
Food quality and safety	Food packaging
Health	

Periodicity of the journal 2 issues per year (June, December).

Studies must be novel, have a clear connection to food science, and be of general interest to the international scientific community.

The editors make every effort to ensure rapid and fair reviews, resulting in timely publication of accepted manuscripts.

Ukrainian Journal of Food Science is Abstracted and indexated by bases: EBSCO (2013), Google Scholar (2013), Index Copernicus (2014), Universal Impact Factor (2014), Directory of Open Access scholarly Resources (ROAD) (2014).

Reviewing a Manuscript for Publication. All scientific articles submitted for publication in "Ukrainian Journal of Food Science" are double-blind reviewed by at least two academics appointed by the Editors' Board: one from the Editorial Board and one independent scientist.

Copyright. Authors submitting articles for publication warrant that the work is not an infringement of any existing copyright and will indemnify the publisher against any breach of such warranty. For ease of dissemination and to ensure proper policing of use papers and contributions become the legal copyright of the publisher unless otherwise agreed.

Academic ethics policy. The Editorial Board of "Ukrainian Journal of Food Science" follows the rules on academic writing and academic ethics, according to the work by Miguel Roig (2003, 2006) "Avoiding plagiarism, self-plagiarism, and other questionable writing practices. A guide to ethical writing". The Editorial Board suggests to potential contributors of the journal, reviewers and readers to dully follow this guidance in order to avoid misconceptions in academic writing.

For a full guide for Autor please visit website at http://ukrfoodscience.ho.ua

Editorial office address: National University of Food Technologies Volodymyrska str., 68 Kyiv 01601 Ukraine E-mail:

Ukrfoodscience@meta.ua

© National University of Food Technologies, 2014

— Ukrainian Journal of Food Science. 2014. Volume 2. Issue 2 —

Editorial board

Editor-in-Chief:

Sergii Ivanov, Ph. D. Hab., Prof., National University of Food Technologies, Ukraine

Members of Editorial board:

Aleksandr Ivanov, Ph. D. Hab., Prof., Mogiliov State University of Food, Belarus

Aleksandr Mamtsev, Ph. D. Hab., Prof., the Branch of Moscow State University of Technologies and Management, Meleuz, Bashkortostan, Russia

Anatolii Saiganov, Ph. D. Hab., Prof., Institute of System Research in Agroindustrial Complex of NAS of Belarus

Andrzej Kowalski, Ph.D., Prof., Institute of Agricultural and Food Economics - National Research Institute, Poland

Antonella Dorochovich, Ph. D. Hab., Prof., National University of Food Technologies, Ukraine

Galyna Simakhina, Ph. D. Hab., Prof., National University of Food Technologies, Ukraine Ivan Malezhik, Ph. D. Hab., Prof., National University of Food Technologies, Ukraine

Nataliia Skopenko, Ph. D. Hab., National University of Food Technologies, Ukraine

Liviu Gaceu, Ph.D., Prof., Transilvania University of Brasov, Romania

Mark Shamtsian, PhD, As. Prof, St. Petersburg State Technological Institute, Russia

Mykola Sichevskii, Ph. D. Hab., Prof., Institute of Food Resources of National Academy of Sciences of Ukraine

Oleksandr Shevchenko, Ph. D. Hab., Prof., National University of Food Technologies, Ukraine

Oleksandr Seriogin, Ph. D. Hab., Prof., National University of Food Technologies, Ukraine

Olena Grabovska, Ph. D. Hab., Prof., *National University of Food Technologies, Ukraine* **Olena Sologub**, Ph. D. Hab., Prof., *National University of Food Technologies, Ukraine*

Tamara Govorushko, Ph. D. Hab., Prof., National University of Food Technologies, Ukraine

Stanka Damianova, Ph.D., University of Ruse, Branch Razgrad, Bulgaria

Tetiana Mostenska, Ph. D. Hab., Prof., National University of Food Technologies, Ukraine

Tetiana Pyrog, Ph. D. Hab., Prof., National University of Food Technologies, Ukraine **Zapriana Denkova**, Ph. D. Hab., Prof., University of Food Technologies, Bulgaria

Oleksii Gubenia (managing editor), Ph.D., As. Prof., National University of Food Technologies, Ukraine

— Food Technologies —

.

Contents

Food Technologies	182
Natalia Murlykina, Olena Upatova, Marina Yancheva, Olena Ukleina, Maryna Murlykina Study of the structure of food emulsifiers of acylglycerine origin by infrared spectroscopy	182
<i>Galyna Bandurenko, Oleksandr Bessarab, Tetiana Levkivska</i> The changes of carotene in the process of obtaining food additives on the basis of carrots	189
Kristina Belinska, Nataliya Falendysh, Volodymyr Nosenko, Svitlana Litvynchuk Analysis of diffuse reflectance spectra of powdered milk and their relationship to technological parameters	198
The sour milk drink with antioxidant properties <i>Natalia Dacka, Olena Podobii</i>	205
Vasyl Pasichniy, Yulia Khomenko, Manefa Polumbryk Using of polymers as carriers in encapsulation of spice oleoresins	213
<i>Oleg Kuzmin, Vira Topolnyk, Valerii Myronchuk</i> Eduction of equilibrium state in vodkas by means of ¹ H NMR spectroscopy	220
<i>Oksana Lugovska, Vasyl Sydor</i> Influence ratio of water and oil phases of emulsions with starch on viscosity, density, particle size and muddy turbidity of system	229
Valerii Mank, Oksana Melnyk, Volodymyr Bakhmach Anomalous properties in aqueous solutions of polysaccharides	236
<i>Tamara Nosenko, Oksana Kubaychuk,</i> <i>Natalya Vovkodav, Alyona Cherstva</i> Influence of partial hydrolysis on the protein extraction from Sunflower meal	244
<i>Chrystyna Omelchenko, Maksym Polumbryk,</i> <i>Maryna Kirkova, Manyefa Polumbryk</i> Food products fortification by essential trace elements and human life safety: a review	253
Biotechnology, Microbiology	255 258
<i>Neonila Lomova, Sergiy Narizhnyy, Olga Snizhko</i> Effect of bee products on the structural, mechanical and physico-chemical properties of yogurt	258
180 — Ukrainian Journal of Food Science. 2014. Volume 2. Issue 2 —	

—— Food Technologies ——	
Automatization of Technological Processes	265
<i>Tetiana Zinchenko</i> Fast Fourier transform algorithms in the spectral signal processing in real-time systems	265
Volodymyr Shesterenko, Oleksii Danko, Oleksandra Shesterenko Voltage regulation as effective method of increased efficiency in power supply systems for food production	273
Processes and Equipment of Food Productions	281
Pavlo Zasiadko, Mykola Priadko, Iaroslav Zasiadko Spectral radiative submodel for 3-D modeling of natural gas combustion	281
Oleksandr Pokhozhaiev, Roman Yakobchuk Improvement of drying process of beer pellet in the fluidized bed apparatus	296
Valentina Bandura, Igor Zozuliak, Vladyslav Palamarchuk Description of heat exchange in the similarity theory of vibrating drying process of sunflower	305
Liudmyla Melnyk, Olena Turchun, Natalia Tkachuk, Anatolii Kutz, Zynovii Melnyk Water-alcohol adsorbing cleaning out of higher alcohols by shungite	312
<i>Igor Palamarchuk, Oksana Zozulyak, Vladyslav Palamarchuk</i> Hydrodynamic and diffusive parameters electro-osmotic drying of pectin containing raw materials	318
Abstracts	326
Instructions for authors	354

Effect of bee products on the structural, mechanical and physico-chemical properties of yogurt

Neonila Lomova¹, Sergiy Narizhnyy¹, Olga Snizhko²

1 - Bila Tserkva National Agrarian University, Bila Tserkva, Ukraine 2 - National University of Life and Environmental Sciences of Ukraine, Kyiv, Ukraine

	Abstract
Keywords:	Introduction. Is proposed to increase yogurt's
	biological and probiotic value by addition of bee products.
Pollen	Is determined by their effect on consumer properties.
Honey	Materials and Methods. The raw materials used
Royal jelly	normalized milk starters of sublimation drying acacia honey
Yogurt	royal jelly, bee pollen. The rheological parameters were
	determined using rotational viscometers. The degree of
	syneresis was determined by filtering Water-retaining
	capacity by centrifugation. To determine the relative
Antiala histowy	viscosity using viscometer expiration.
Article history:	Results and discussion. The study of effective viscosity
Received 12.09.2014	of the samples showed that the addition of honey to yogurt
Received in revised	in an amount 5% increases the effective viscosity during a
form 03.11.2014	slight fracture of the bunch at $28 \pm 1\%$ and decreases during
Accepted 25.12.2014	the high fracture at 72,5±2,5%. Samples with honey and
	royal jelly had destroyed the fastest and had the highest
	degree of fluidity $-0,451$, but their thixotropic ability was
	higher than in controls. Adding honey to yogurt, royal jelly
	and pollen in combination helps to stabilize the viscosity
	and accelerate recovery after the destruction of its structure.
	This will help improve the consistency after pouring by the
	reservoir way of production. The least resistance to moisture
	exchange had samples with a mixture of honey and royal
Corresponding	jelly -42 ml WRC = 52%. The highest $-$ with 5% of honey
author:	-39 ml, μ WRC -55% , respectively. The sample containing
	honey, royal jelly and pollen had a not the highest properties
Olga Snizhko	syncresis of the studied samples yogurt -40 ml μ WRC -54.5% but all gappended the control. Tirreted
E-mail:	54,5%, but all parameters exceeded the control. Titrated
snezhko82@mail.ru	acidity of the yogurt samples with five percent of honey gray foster during 0 days compared with the control and
	grew faster during 9 days compared with the control and other samples. On the sixth day of storage, it was more than
	150° T. This is above the allowed level for 10° T.
	Conclusions . The best performance had a prototype,
	conclusions. The best performance had a prototype,

Conclusions. The best performance had a prototype, which was composed of honey, royal jelly, pollen in number -5; 0,2 and 0,15%, respectively.

Introduction

The primary structure of yogurt, its preservation and restore during the production and during the warranty period depends on the processes of the bunch and acid coagulation of casein. Formation of a clot is done by converting the colloidal system of milk freedispersed state (sol) in conjugate-dispersed (gel). Small amount of thixotropic-negotiable bonds is typical for yoghurt.

Structural and mechanical (rheological) properties, water-retaining capacity and syneretic properties of yogurt depend on the composition of milk, modes of thermal and mechanical treatment and in many ways - on the dose and type of biological agents that provide the milk fermentation. Stimulate their development in yogurt can using natural bee products [1-3].

Fillings and dose of their application affects yoghurt consistency. The extent and nature of this influence is investigated sensory and using more objective – instrumental and analytical methods.

Russian scientists have conducted research in this area and found, among other things, the positive effects of honey (honey mass fraction in the final product -10%) on the organoleptic properties of the product prototypes [4].

Krasnikova L.V. and others. (2011) studied the rheological properties of the functional whey dessert with honey adding and found that the organoleptic and structural and mechanical properties of a dessert improved [5].

The data with the results of study of the effect of royal jelly on rheological, synergetic properties and acidity in fresh yogurt and during its storage have not been found either in Russian or Ukrainian sources.

The aim of the research was to determine the effect of bee products for texture and acidity of the yogurt.

Objects served:

• prototypes yogurt obtained in the laboratory using natural biologically dresser – honey, royal jelly and bee pollen from cow's milk with a mass fraction of fat -3,2%;

• control samples obtained in similar conditions without adding any extenders.

Materials and Methods

The present study was performed at the National University of Life and Environmental Sciences of Ukraine, Kiev.

The raw materials used to produce yogurt were: normalized milk base, starters of sublimation drying series of DVS-culture, acacia honey, frozen royal jelly, bee pollen crushed to a particle size of 5-10 microns.

The fat content regulated to the desired level in a milk, homogenized using pressures of 15 MPa, and at a temperature range between 55 and 65° C. Milk was inoculated with 2.5% of commercial yogurt culture (containing *Str. Thermophilus, Lbm. Acidophilum* and *Lbm.bulgaricum* in the ratio 1:1:1) at 30-40° C °C. Samples were incubated until pH 4.6 was reached. Samples were immediately cooled to 4°C and held at that temperature during 14 days.

The fat content regulated to the desired level in a milk , homogenized using pressures of 15 MPa, and at a temperature range between 55 and 65°C. Then Milk was heated $87\pm2^{\circ}$ C for 12±3min.

To determine the relative viscosity using viscometer expiration.

— Ukrainian Journal of Food Science. 2014. Volume 2. Issue 2 — 259

Measurements of viscosity were done with rotational viscometer, as formerly described by Denin Djurdjević et al., 2001 [6]. Cylindrical measuring system S1 were used with cylinder diameter ratio of 0,94.

Strain rate varied from 0 to $140s^{-1}$. Counting was performed in 10 min. after turning on the appropriate speed at 8-10° C.

The degree of syneresis was determined by filtering 100 ml of sample yogurt (on the sixth day of storage) through a filter paper for 3 h with a temperature of $10\pm 2^{\circ}$ C.

Water-retaining capacity (WRC) by centrifugation at separation factor F = 1000 [7]. A sample of yogurt (10 cm³) was centrifuged for 60 minutes with 15 min. step and measured the volume of centrifugate in ml.

Active acidity measured by pH-meter Checker. All samples startered until they reached the acidity of 102,5 T and pH – 4,5 (fresh). Cooled to $10\pm2^{\circ}$ C and traced the growth dynamics of acidity on the third, sixth and ninth days of storage in the refrigerator in a sealed package.

All studies were performed three times repeatability. Statistical analysis of the experimental data was performed using Excel, confidence level of $P \le 0.05$.

Result and discussion

Results of the study of effective viscosity of the samples showed that the addition of honey to yogurt increases the effective viscosity during a slight fracture of the bunch at 28 \pm 1% and decreases during the high fracture at 72,5 \pm 2,5%.

Samples with honey and royal jelly had destroyed the fastest and had the highest degree of fluidity -0,451, but their thixotropic ability was higher than in controls. Adding honey to yogurt, royal jelly and pollen in combination helps to stabilize the viscosity and accelerate recovery after the destruction of its structure. This will help improve the consistency after pouring by the reservoir way of production. As a result of relative viscosity (Fig. 1) becomes clear that the investigated samples can be attributed to pseudo-plastic fluids [6].

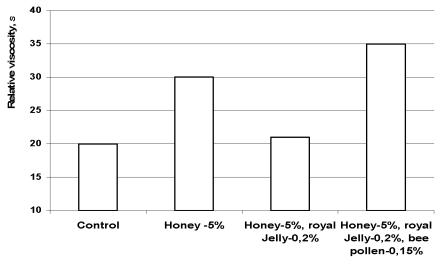


Fig. 1. Relative viscosity of different yogurts

All samples had the same character flow (Fig. 2). However, for the structure destruction of investigated samples it requires less efforts at $40,7 \pm 26\%$ than for the controls. This is positive for technological process of yoghurt manufacture with bee products by reservoir method.

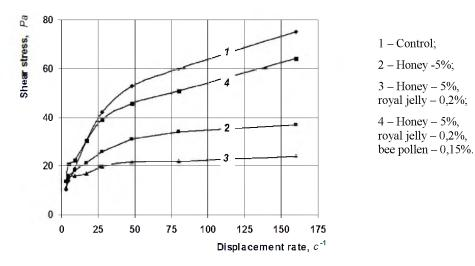


Fig. 2. Shear stress of yogurt samples

The research capacity of dairy clusters to give moisture independently and under the influence of centrifugal force (Fig. 3) showed that the least resistance to moisture exchange had samples with a mixture of 5% of honey and 0,2% of royal jelly– syneresis = 42 ml, WRC = 52%. The highest – with 5% of honey – 39 ml, 55%, accordingly. The sample containing 5% of honey, 0,2% of royal jelly and 0,2% of pollen had a not the highest properties syneresis of the studied samples yogurt, but all parameters exceeded the control.

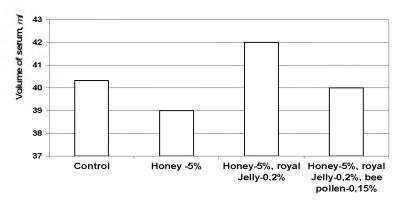


Fig. 3. Synergistic properties of yogurt samples

Bee products affect the growth rate of the acidity of yogurt (table). Titrated acidity of the yogurt samples with five percent of honey grew faster during 9 days compared with the control and other samples. On the sixth day of storage, it was more than 150° T. This is above the allowed level for 10° T.

Treatments	Storage periods (days)					
Treatments		3	6	9		
Titrated acidity, °T						
Control	102,5	115,0	129,0	147,5		
Honey – 5%	102,5	131,5	150,4	196,3		
Honey – 5%, royal Jelly – 0,2%	102,5	117,8	137,0	160,9		
Honey -5% , royal Jelly -0.2% , bee pollen -0.15%	102,5	117,8	125,3	139,3		
Active acidity, pH						
Control	4,50	4,37	4,20	3,93		
Honey – 5%	4,50	4,28	4,00	3,30		
Honey – 5%, royal Jelly – 0,2%	4,50	4,35	4,04	3,37		
Honey -5% , royal Jelly -0.2% , bee pollen -0.15%	4,50	4,32	4,21	4,03		

Growth acidity of yogurt with different content of fillers

The combination of honey, royal jelly and pollen stabilized the acidity of investigated yogurt specimen and for nine days held it within the framework of acceptable level [8]. Perhaps this is due to antibacterial properties of royal jelly and bee pollen stimulating properties.

Yogurt made with the addition of some bee products and their combinations, acquired new physical and chemical properties and properties of consistency. The best performance had a sample, which was composed of honey, royal jelly, pollen in number -5; 0,2 and 0,15%, respectively. He is best restored after the destruction of the structure of the bunch, had the desired viscosity, well maintained in the structure of the bunch moisture. The acidity of the yogurt that contains: natural bee products, initially tends to accelerate growth, compared to the control sample acidity. This is probably due to stimulating properties of fillers made with respect to the dairy process.

Conclusions

Treatment of normalized bovine milk bee products, may be, a promising direction to improve of yogurt. Honey, royal jelly and bee pollen showed significant effect on rheological and sensory characteristics of yogurts.

From the foregoing results it could be concluded that, yoghurt can be successfully made using 5% bee honey, 0.2% royal jelly, 0,2% bee pollen. The final product is best restored after the destruction of the structure of the bunch, had the desired viscosity, well maintained in the structure of the bunch moisture.

The acidity of the yogurt with natural bee products has a tendency to accelerate growth, compared to the control sample acidity.

This is probably due to stimulating properties of fillers made with respect to the dairy process. The data obtained will form the basis biotechnology of yogurt with bee products.

References

- 1. Phadungath C. (2005), The mechanism and properties of acid-coagulated milk gels, *Songklanakarin J. Sci. Technol*, 27(2), pp. 433-448.
- 2. Hallén, E. (2008), Coagulation properties of milk ssociation with milk protein composition and genetic polymorphism, *PhD thesis, Swedish niversity of Agricultural Sciences*, Uppsala, Sweden.
- 3. Fetahagic S., Macej O., Djurdedjevic J., Jovanovic S. (2002), The influence of FDL concentration on milk pH change during acid coagulation, *Journal of Agricultural Sciences*, 47, pp. 75-85.
- 4. Schmitt L. (2003) Investigations in the rheology of stirred yoghurt, *International Symposium on Food Rheology and Structure*, 3rd., pp. 575-576.
- 5. Collet L.S.F.C.A., Tadini C.C. (2004), Sodium Cascinate addition effect on the thixotropy of stirred yogurt, *Proceedings of international congress on engineering and food iCEF*, 9, pp. 317-322.
- 6. Lee W., Lucey J. (2004), Structure and physical properties of yogurt gels: effect of inoculation rate and incubation temperature, *International Dairy Journal*, 87, 3153-3164.
- 7. Osintsev A.M., Gromov E.S., Braginsky, V.I. (2013), A Phenomenological model of milk coagulation Foods and Raw aterials, 1(1), pp. 11-18.
- 8. Lomova N.N. (2014), Vliyanie produktov pchelovodstva na organolepticheskie svoystva yogurta, *Tekhnicheskie nauki ot teorii k praktike: XXXII mezhdunar*. *Nauch.-prakt. konf : Sb. Stat*, 3 (28), pp. 114-118.
- 9. Merzlov S.V. (2013), Pidbir optymalnoi zakvasky za biotekhnolohii novoho kyslomolochnoho napoiv yohurtu, *Tekhnolohiia vyrobnytstva i pererobky produktsii tvarynnytstva*, 10(105), pp. 76-80.
- Lomova N.N. (2014), Vliyanie mjoda, matochnogo molochka i pyltsy na biotekhnologicheskie protsessy, proiskhodyashchie v kislomolochnykh napitkakh, *Vostochno-Evropeyskiy zhurnal peredovykh tekhnologiy*, 2/12 (68) ch., 1, pp. 62 – 65.
- 11. Semenova N.A. (2008), Issledovanie tehnologicheskizh osobennostej proizvodstva kislomolochnyh napitkov s naturalnym pchelinym miodom, Kemerovo.
- 12. Krasnikova L.V. (2011), Reologicheskie kharakteristiki funktsionalnykh desertov iz molochnoy syvorotki s dobavleniem myeda, *V Mezhdunarodnaya nauchno-tekhnicheskaya konferentsiya «Nizkotemperaturnye i pishchevye tekhnologii v XXI veke»*, pp. 265-266.
- 13. Neonila Lomova, Sergii Narizhnyi, Olga Snizhko (2014), Yoghurt enrichment with natural bee farming products, *Ukrainian Food Journal*, 3(3), pp, 415-421.
- 14. Djurdjević D. et al. (2001), The influence of dry matter and heat treatment on the viscosity of set-style yogurt produced from reconstituted skim milk powder, *J. Agric. Sci.*, 46 (2), pp. 123-135.
- 15. Kravtsova O. V. (2004), Doslidzhennya sineretichnikh vlastivostey yogurtiv, vigotovlenikh na osnovi novoyi bakterialnoyi zakvaski, *Molochna promislovist*, 4 (13), pp. 12-15.
- NAFDAC (2013), Minimum Requirement for Analysis of Finished Product. Summary of Current Food standards, available at: http://www.fda.gov.ph/attachments/article/71149/Annex%20J%20-%20FOOD%20STANDARDS.pdf

- Moffatt A. R. (2013), A Comparative Analysis of the Relative Water Content of the Pollen of Early Diverging Angiosperms, *Ecology and Evolutionary Biology Publications and Other Works*, available at: http://trace.tennessee.edu/utk ecolpubs/13
- Human H., Nicolson S.W. (2006), Nutritional content of fresh, bee-collected and stored pollen of Aloe greatheadii var. davyana (Asphodelaceae), *Phytochemistry*, 67, pp. 1486–1492.
- 19. Carpes S. T. (2007), Study of Preparations Bee Pollen Extracts Antioxidant and Antibacterial Activity, *Ciência e Agrotecnologia*, 31(6), pp. 1818-1825.
- Xesús F., M. Pilar Vázquez-Tato, Leticia E., Julio A. Seijas, Antonio I. Organic Bee Pollen: Botanical Origin, Nutritional Value, Bioactive ompounds, Antioxidant Activity and Microbiological Quality. Molecules 2012, 17, 8359-8377
- 21. Bogdanov S. (2014) Pollen: Production, Nutrition and Health: A Review, *Bee Product Science*, p. 35.
- 22. Campos M.R.G., Bogdanov S., de Almeida-Muradian L.M.B., Szczesna T., Mancebo Y., Frigerio C., Ferreira F. (2008), Pollen composition and standardisation of analytical methods. *J. Apicult. Res.*, 47, pp.156–163.
- 23. Yıldız O. (2013), Hepatoprotective Potential of Chestnut Bee Pollen on Carbon Tetrachloride-Induced Hepatic Damages in Rats, *Evidence-Based Complementary and Alternative Medicine*, 2013, p. 9-17.
- Kačániová M1, Juráček M, Chlebo R, Kňazovická V, Kadasi-Horáková M, Kunová S, Lejková J, Haščík P, Mareček J, Simko M. (2011), Mycobiota and mycotoxins in bee pollen collected from different areas of Slovakia, *Journal of Environmental Science and Health*, 46(7), pp.623-629.
- 25. Larisa Protasova, Anatoly Schehorskyy (2013), The efficiency in the strategic indicators system of dairy processing enterprises, *Ukrainian food journal*, 2(3), pp.49-436
- 26. Olena Grek, Olena Krasulia, Oleksandr Savchenko, Alla Petrina (2014), Fatty acid composition of dairy fat products of vegetable origin, *Ukrainian journal of food science*, 2(1), pp. 14-21.
- Slavov Al. K., Denkova Z. R., Hadjikinova M. V. (2013), Morphological, physiological and biochemical characteristics of seven bacterial strains for wastewater treatment, *Journal of Food and Packaging Science, Technique and Technologie*, 2(1), pp. 9-15.